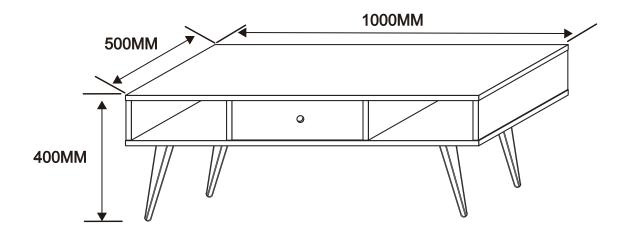
#### **ASSEMBLY INSTRUCTION**

#### MARIAN COFFEE TABLE

#### **ITEM CODE 69661**



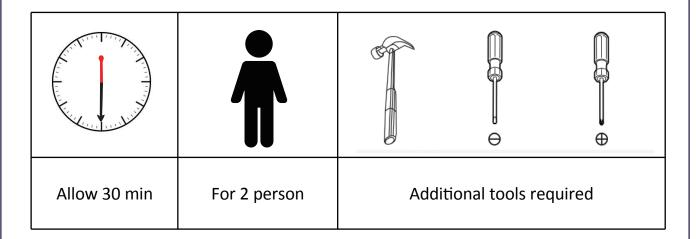


Imported by JWA Furniture Pty Ltd, Qld, Brisbane Australia. For any assistance with assembly or for missing parts please refer to your receipt

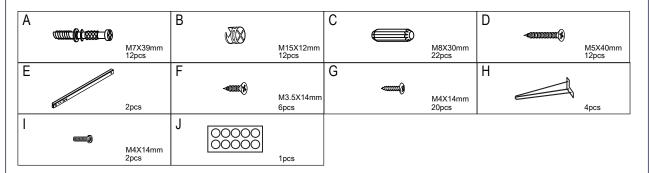
#### PRE-ASSEMBLY PREPARATION

#### **Before you start:**

- 1. Choose a clean, level, spacious assembly area. Avoid hard surfaces that may damage the product
- 2. Take care when lifting. Product should be assembled as near as possible to the point of use
- 3. Ensure that you have all required contents for complete assembly
- 4. Always read the assembly instructions carefully before beginning assembly.
- 5. Keep all hardware parts and packaging out of reach of small children.
- 6. Do not over tighten the screws and bolts as this may damage the threads
- 7. Assembly is to be carried out by a competent adult(s) ONLY
- 8. During assembly, children should be kept away from the product due to possible risk to injury.
- 9. Do not use this item if any components are missing or damaged.
- 10. Please keep the instructions for future reference.

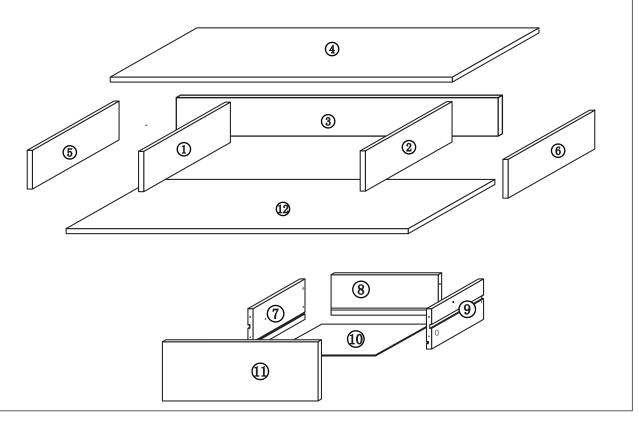


#### **PARTS LIST**

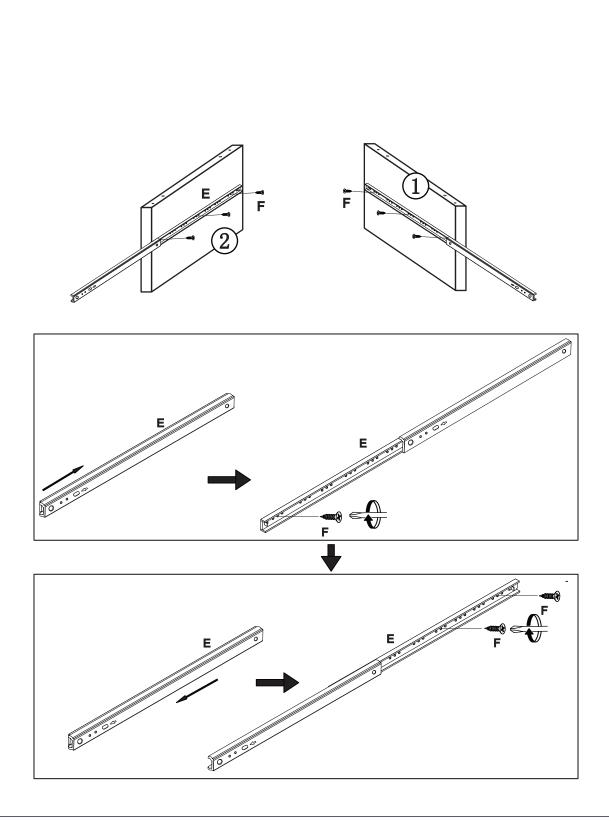


1	MIDDLE PANEL
2	MIDDLE PANEL
3	BACK PANEL
4	TOP PANEL
5	SIDE PANEL
6	SIDE PANEL
7	DRAWER SIDE PANEL

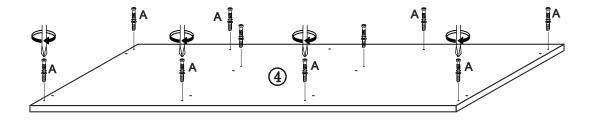
8	DRAWER BACK PANEL
9	DRAWER SIDE PANEL
10	DRAWER BASE
11	DRAWER FRONT



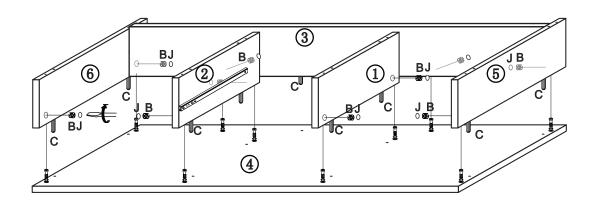
# STEP 1:



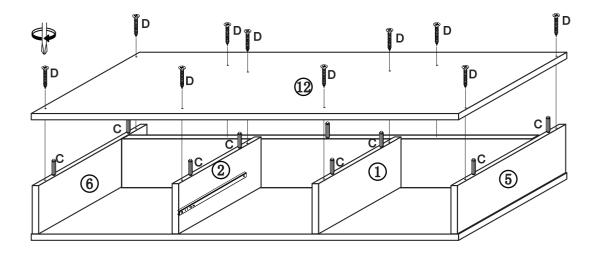
## STEP 2:



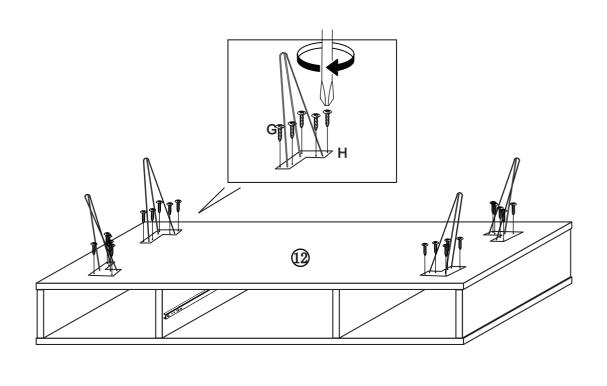
### STEP 3:



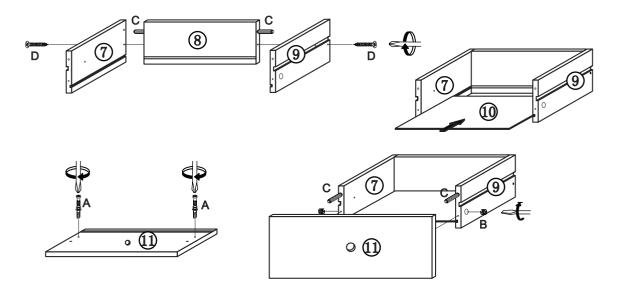
# STEP 4:



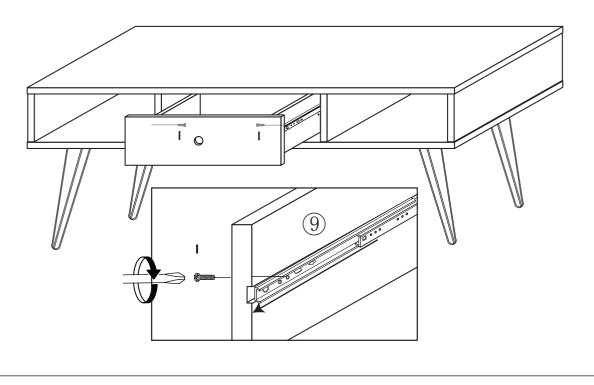
# STEP 5:



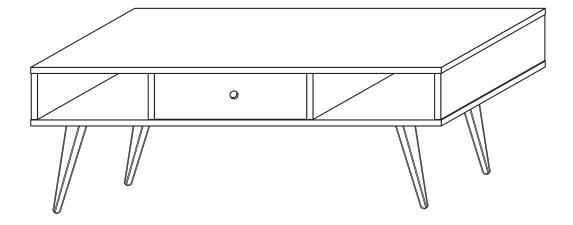
# STEP 6:



### STEP 7:



## ASSEMBLY COMPLETE



#### To protect your furniture, we suggest the following:

- Avoid placing your furniture in direct sunlight.
- Do not place furniture directly under windows.
- Do not place sharp materials (knife, fork, etc.) directly onto your furniture as sharp material may scrape and damage the finish
- Do not place material with high temperature directly onto the surface of your furniture.
- Clean up spills quickly. Water left over a prolonged period of time may cause damage. Alcohol, perfume, nail polishes, aftershave and some medication may cause severe finish damage if not cleaned immediately.
- Use a clean, soft, dry, lint free absorbent cloth to clean your furniture. Do not use any detergent as they may contain ingredients that may react and damage the finish.

NOTE: If the above care advise is not adhered to your product warranty may become void